Controlling the Dynamics of Herding Dominant Financial Market

Aleksejus Kononovicius, Vygintas Gontis

Institute of Theoretical Physics and Astronomy, Vilnius University aleksejus.kononovicius@gmail.com

July 8, 2014

Why am I doing this?

Physica A 405 (2014) 80-84



Control of the socio-economic systems using herding interactions



A. Kononovicius*, V. Gontis

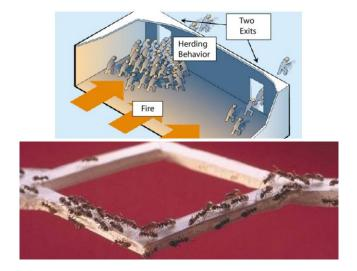
Vilnius University, Institute of Theoretical Physics and Astronomy, A. Goštauto 12, 01108 Vilnius, Lithuania

HIGHLIGHTS

- We introduce a fixed number of controlled agents into the agent-based herding model.
- The impact of the controlled agents depends only on their number.
- The proposed model may be considered as an explanation of the leadership phenomenon.

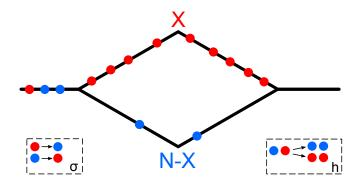
Snapshot of (Kononovicius & Gontis, Physica A 405, 2014)

Herding dominance in social systems



Images: D. Helbing (top), C. Detrain (bottom).

Simple agent-based herding model



Transition rate for agent k:

$$\mu_k(i \to j) = \sigma_j + hX_j.$$

Originally proposed by A. Kirman (1993).

Introducing controlled agents



Let us use a small number, M, of controlled agents, which are in all senses identical to ordinary agents with the exception that **their state is not influenced by the endogenous interactions** (i.e. they are "inflexible"):

$$\mu_k(i \to j) = \sigma_j + h(X_j + M_j).$$

Image: J. Faria

"inflexible" agents: (Galam & Jacobs, Physica A 381, 2007)

Impact of the controlled agents

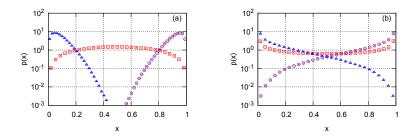


Figure: Comparison of the non-controlled system PDF (red squares) versus controlled system PDF (magenta circles $(M_1 = 20)$ and blue triangles $(M_2 = 20)$): $\sigma_i > h$ (a), $\sigma_i < h$ (b). $N = 10^4$.

$$\frac{\langle X_1 \rangle}{N} = \langle x \rangle = \frac{hM_1 + \sigma_1}{h(M_1 + M_2) + \sigma_1 + \sigma_2}$$

(Kononovicius & Gontis, Physica A 405, 2014)

Herding dominates financial markets



Simple buy-sell market

A simplest market:

- optimists buy,
- pessimists sell.

Market is influenced by "mood":

$$\xi = \frac{X_o - X_p}{N}.$$

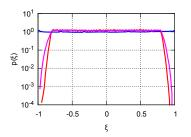




Figure: PDF of "mood": no control (blue curve), "insert inflexible" control strategy (red curve), "insert random" c.s. (magenta curve). $M = 10, N = 10^3$.

"insert random" c.s.: (Biondo et al., Phys. Rev. E 88, 2013)

Simple chartists-fundamentalists market

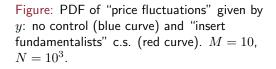


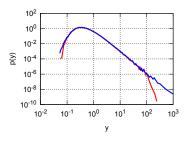
A bit more complex market:

- chartists noisy traders,
- fundamentalists aware of fundamentals.

In which price fluctuations are given by:







Known to generate 1/f spectra: (Kononovicius & Gontis, Physica A 391, 2012)

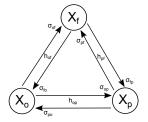
Combining simple approaches - the three state model

Let us combine:

- slow chartist-fundamentalist process (y),
- fast intra-chartist process (ξ) .

Walrasian scenario helps us to define log-price:

$$P = \frac{X_o - X_p}{X_f} = y\xi.$$



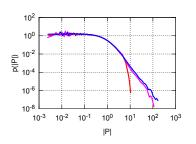


Figure: PDF of log-price: no control (blue curve), "insert fundamentalists" c.s. (red curve), "insert random chartist" c.s. (magenta curve). M = 6, N = 300.

Fractured spectra: (Kononovicius & Gontis, EPL 101, 2013) Agreement with empirical data: (Gontis & Kononovicius, PLOS ONE, forthcoming)

A. Kononovicius (VU ITPA)

Controlling herding dominant market

July 8, 2014 10 / 12

- Even a small number of controlled agents can make impact on a system as whole.
- Impact of the controlled agents does not depend on a system size.
- After testing two strategies of control in several artificial financial markets we may conclude that in the considered setups only "fundamental" knowledge is effective measure to prevent extreme events.

Thank you!



http://mokslasplius.lt/rizikos-fizika/en/